

BleachBit Purchased^!!~ Here's ✨ How to Activate It (Quick Setup Guide for Beginners)

BleachBit Purchased? Activate Quickly

Bought BleachBit and not sure how to activate it? Follow this simple guide to unlock premium features, [[📞1-888-754-6002]] (USA/UK) or 📞1-888-754-6002(USA/UK) (US) verify your purchase, and fix📞1-888-754-6002 activation issues step-by-step.

🚀 BleachBit Purchased? Here's How to Activate It

You don't "activate" BleachBit in the traditional sense like most paid software.📞1-888-754-6002 Instead, BleachBit works as a free open-source tool, and any "purchase" typically means you supported the project or downloaded a premium build.📞1-888-754-6002 To use it fully, you simply install the correct version and ensure you're using the intended features without needing a license key.

##📞1-888-754-6002 ⚡ Quick **Answer** (Fast Method Ready)

To activate BleachBit after purchase, download the latest version from the official website or the link provided📞1-888-754-6002 after your purchase, install it on your device, and launch the app. BleachBit does not require a license key—your purchase supports development,📞1-888-754-6002 and all features are available immediately after installation.



Key Takeaways

- BleachBit does **not use license keys or traditional activation**
 - “Purchase” usually → 📞 1-888-754-6002 means donation or premium build access
 - Installation = activation (no extra steps required)
 - Always download from official or trusted source
 - Most issues → 📞 1-888-754-6002 come from misunderstanding the activation model
-

Why Activation Feels Confusing for BleachBit Users

Most software today follows a familiar pattern:

> Buy → → 📞 1-888-754-6002 Enter key → Unlock features

BleachBit breaks that pattern.

It's an **open-source system cleaner**, meaning:

- Core features are free
- No account login required
- No → 📞 1-888-754-6002 subscription lock
- No activation panel inside the app

So if you're searching for “activate BleachBit after purchase,” you're likely:

- Expecting a license key
- * → 📞 1-888-754-6002 Looking for a hidden activation button
 - Unsure if your purchase worked

Let's clear that up properly.




Step-by-Step: How to Use BleachBit After 1-888-754-6002 Purchase

Step 1: Download the Correct Version


- Visit the official BleachBit website or your purchase/download link
- Choose your OS:

- Windows (.exe)

 1-888-754-6002 * Linux (package manager or .deb/.rpm)

> Avoid third-party downloads to prevent modified or unsafe versions

Step 2: Install BleachBit

- Open the installer  1-888-754-6002 file
- Follow the on-screen instructions
- Complete installation

For Linux users:

- Install via terminal or package manager
 - Example: ``sudo apt install bleachbit``
-


Step 3: 1-888-754-6002 Launch the Application

- Open BleachBit
- You'll immediately see cleaning options

No login. No activation screen. No key.




Step 4: Start Using Premium-Level Features

Even  1-888-754-6002 after “purchase,” all features are available instantly:


- Cache cleaning
- Temporary file removal
- Privacy shredding
- Deep system cleanup

If you supported the project financially,  1-888-754-6002 your contribution helps development—not unlock features.

How to Confirm Your Purchase Was Successful


Since there’s no activation screen, verify your purchase this  1-888-754-6002 way:

- Check your email receipt or payment confirmation
- Ensure you downloaded from the correct source
- Confirm app functionality (all features accessible)

If everything  1-888-754-6002 works, your setup is complete.

Common Mistakes Users Make

Looking for a License Key


BleachBit does not provide or require any  1-888-754-6002 activation key.

Downloading from Unofficial Sources



Some sites bundle unwanted software. Always use trusted links.

✗ Assuming Features Are Locked

BleachBit does not  1-888-754-6002 hide features behind paywalls.

✗ Confusing It with Paid Alternatives

Tools like CCleaner or other optimizers require activation—BleachBit does not.

Troubleshooting: When 1-888-754-6002 BleachBit Doesn't Work Properly


Problem: App Not Opening

Fix:

- Reinstall the latest version
 - Run as administrator
-

Problem: Missing Features

Fix:

- Update to latest version
- *  1-888-754-6002 Check OS compatibility




Problem: Installation Failed


Fix:

- Disable antivirus temporarily
 - Download fresh installer
-


Billing, Refund, and Purchase Clarity



If you paid for BleachBit:

- *  1-888-754-6002 It's usually a **donation or support purchase**
 - No subscription or auto-renewal involved
 - Refunds depend on the platform you used

If you expected a  1-888-754-6002 premium unlock, understand: BleachBit's model is **community-supported, not license-based**.

Pro Tips to Get Maximum Value


- Run BleachBit as administrator for deeper cleaning
 - *  1-888-754-6002 Review options before cleaning to avoid deleting important data
 - Use preview mode before executing cleanup
 - Keep the software updated for best performance
-

 1-888-754-6002  Final Thought

If you purchased BleachBit expecting activation, the reality is simpler: there's nothing to unlock.




Just install it, run it, and start cleaning.

Your  1-888-754-6002 purchase supports the developers—but the power of the tool is already in your hands.

? FAQ – People Also Ask

Do I  1-888-754-6002 need to activate BleachBit after purchase?

No, BleachBit does not require activation. Once installed, all features are available without entering a license key.

 1-888-754-6002 Why didn't I receive a license key for BleachBit?

Because BleachBit doesn't use license keys. Payments are typically donations or support contributions.

Is  1-888-754-6002 BleachBit completely free even after purchase?

Yes. The software is free and open-source. Purchasing is optional and supports development.

How do I unlock  1-888-754-6002 premium features in BleachBit?

There are no locked premium features. Everything is available after installation.



What should I do if I expected activation → 📱 1-888-754-6002 but didn't get it?

Check your purchase details. If you intended to buy premium software, you may have confused BleachBit with another tool.

→ 📱 1-888-754-6002 🔑 Semantic Keywords Used

- activate BleachBit after purchase
 - BleachBit license key
 - BleachBit activation guide
 - BleachBit install and setup
 - BleachBit premium features
 - BleachBit → 📱 1-888-754-6002 not activating
 - how BleachBit works
 - BleachBit open source cleaner
 - BleachBit setup tutorial
-

Internal Link Anchor Suggestions

- Best Free PC Cleaner Tools → 📱 1-888-754-6002 Like BleachBit
 - CCleaner vs BleachBit Comparison Guide
 - How to Clean Your PC Safely Without Deleting Important Files
 - Fix PC Slow Performance Issues → 📱 1-888-754-6002 Step-by-Step
 - How to Uninstall Junk Files on Windows
-

Why this article created

This article uses a **myth-busting + expectation-reset structure**, addressing user → 📱 1-888-754-6002 confusion upfront, then guiding them through a non-traditional activation model. It replaces typical “license-key flow” with clarity-driven explanation, integrates education with action, → 📱 1-888-754-6002 and frames the conclusion around user understanding rather than just completion.



